### Zoom Lens

# ET-DLE105

This zoom lens is designed for use with Panasonic's applicable projectors. The lens makes it possible to vary the projection distance by changing the focal distance.

NOTE: The lens cannot be used by itself. It must be mounted onto the specified Panasonic DLP™ projector.

## **Specifications**

F value: 1.85-2.35 Focal distance (f): 14.7-19.7 mm

Dimensions (W × H × D):  $140 \times 140 \times 210 \text{ mm} (5-1/2 \times 5-1/2 \times 8-9/32 \text{ inches})$ 

Weight: Approx. 1.2 kg (2.6 lbs)

Applicable projector: Group A PT-DZ870W/DZ870K/DZ870LW/DZ870LK/

DW830W/DW830K/DW830LW/DW830LK/

DX100W/DX100K/DX100LW/DX100LK

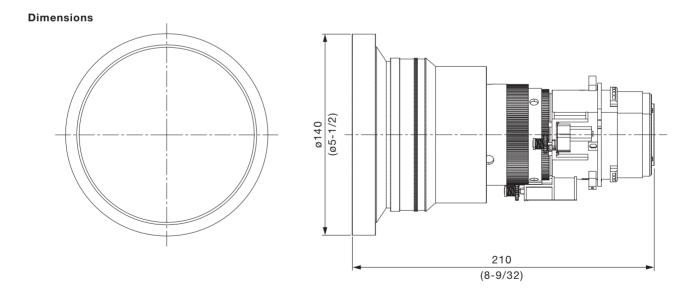
Group B PT-RZ970W/RZ970B/RZ970LW/RZ970LB/

RW930W/RW930B/RW930LW/RW930LB/ RX110W/RX110B/RX110LW/RX110LB/ RZ770W/RZ770B/RZ770LW/RZ770LB/ RW730W/RW730B/RW730LW/RW730LB/ RZ660W/RZ660B/RZ660LW/RZ660LB/

RW620W/RW620JB/RW620JLW/RW620LB/

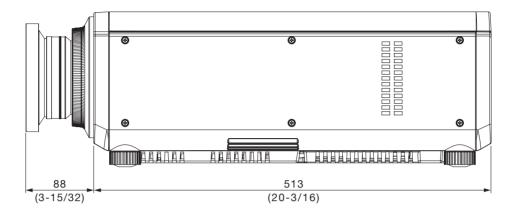
Group C PT-DZ780W/DZ780B/DZ780LW/DZ780LB/

DW750W/DW750B/DW750LW/DW750LB/ DX820W/DX820B/DX820LW/DX820LB

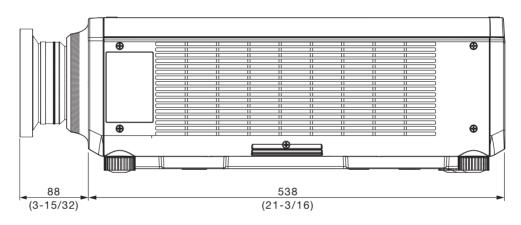


 $\mbox{unit}: \mbox{mm (inch)}$  NOTE: This illustration is not drawn to scale.

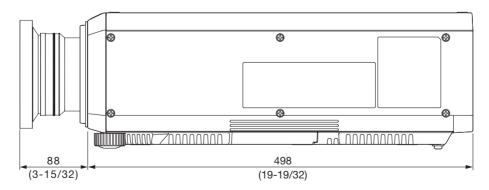
Illustration shows the lens attached to an applicable projector.



### [Group B]



### [Group C]



unit : mm (inch)

NOTE: This illustration is not drawn to scale.

For information on the projection distance, refer to the specifications for the projector to which the lens will be mounted.

DLP is a trademark of Texas Instruments. Weights and dimensions shown are approximate. Specifications subject to change without notice.